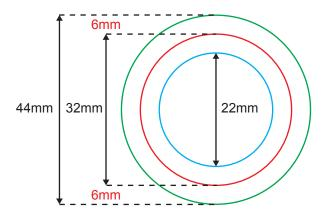
GENERAL ARTWORK DIMENSION

- Bleeding : 6mm from all sides of edges (Artwork Dimension)
- Margin : 5mm from all sides of edges (Safe Zone)

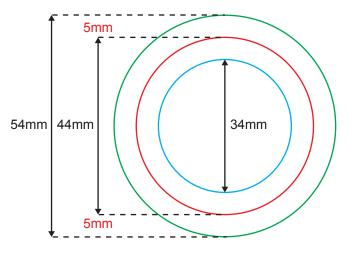
i) Pin (BBD32P) - Round Shape Diameter 32mm

Bleeding Size	: 44mm diameter
Safe Zone	: 22mm diameter



ii) Pin (BBD44P) - Round Shape Diameter 44mm

Bleeding Size	: 54mm diameter
Safe Zone	: 34mm diameter

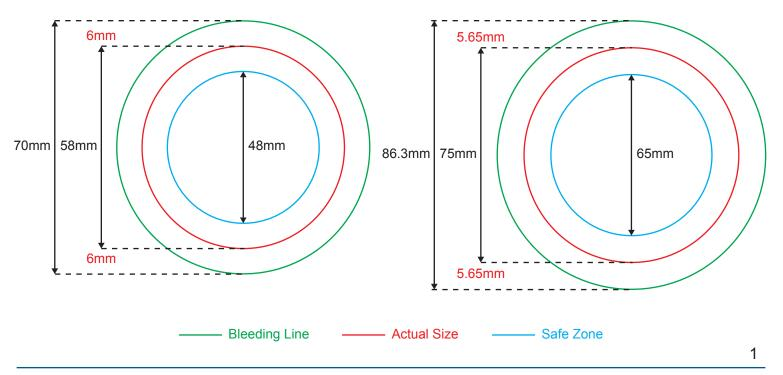


iii) Pin (BBD58P) and Rubber Magnet (BBD58RM) - Round Shape Diameter 58mm

Bleeding Size	: 70mm diameter
Safe Zone	: 48mm diameter

iv) Pin (BBD75P) and Compact Mirror (BBD75 CM) - Round Shape Diameter 75mm

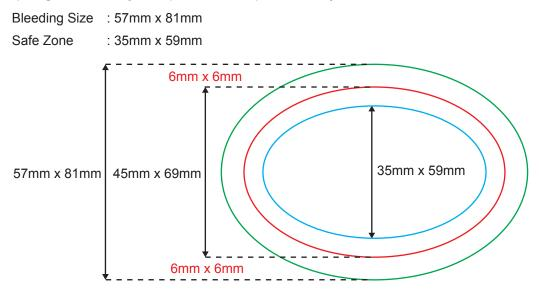
Bleeding Size	: 86.3mm diameter
Safe Zone	: 65mm diameter





GENERAL ARTWORK DIMENSION

v) Magnet Bottle Opener (BB4569 MBO) - Oval Shape 45mm x 69mm



ARTWORK PREPARATION

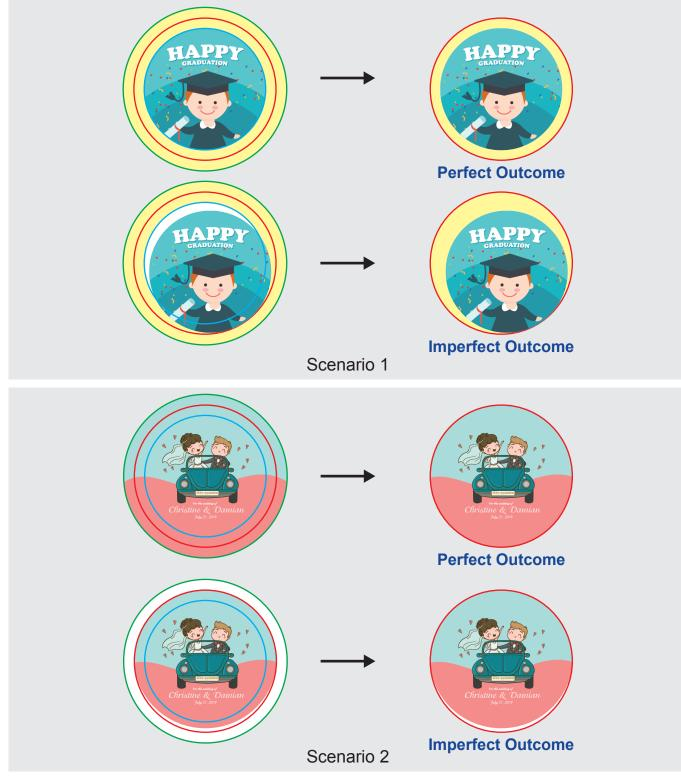
- 1. Artwork can be a vector graphic(vector), text, shape or solid color.
- 2. Artwork must be followed to the Die-line precaution. Please double check to ensure the artwork position is following to our setting.
- 3. Artwork is saved in latest format of Adobe Acrobat Document (.pdf)
- 4. PDF file for Button badge artwork must prepare as below:Page 1 : Printable Artwork (Which Bleed until Die-cutting line)





ARTWORK PRECAUTION

We will **NOT** held any responsibility for the artwork prepared as below. Any artwork positioning variance of less than or equal to 1.0mm will **NOT** be given compensation. Refer scenario 1&2 in the table below as reference guideline.



Scenario 2 tells that, please make sure the artwork is in a **full bleed condition**, to prevent the risk of misregistration.

